Building Block 3: Blending

With word family sliders you and your child can read and rhyme together. From hat to cat, top to pot. These word slides keep little hands busy with reading fun.



Table of Contents

Building Block: Blending
'ed' Word Family
'ip' Word Family
'ad' Word Family
'ot' Word Family
'op' Word Family
'in' Word Family
'ap' Word Family
'an' Rhyming Words
Games for Early Readers



Building Block: Blending

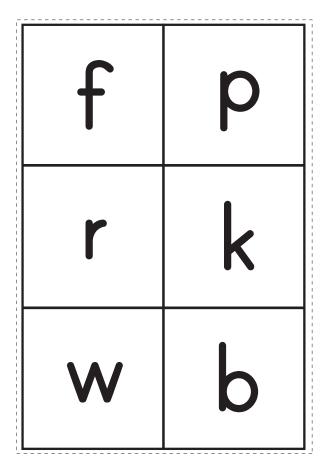
Once kids familiarize themselves with each letter and the sound they make -- starting with consonants, and then vowels (which are more difficult to distinguish from each other) -- it's crucial that they learn how to string the letter sounds together to make words. This is the foundation of "sounding it out".

You and your child can read and rhyme together with this fun set of "Word Family Sliders." From hat to cat, top to pot. These word slides keep little hands busy while working on the important skill of blending.

Back to Raise an Early Reader

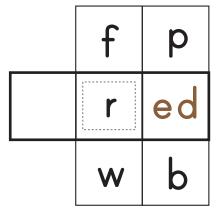
© Copyright 2006-2012 Education.com All Rights Reserved.

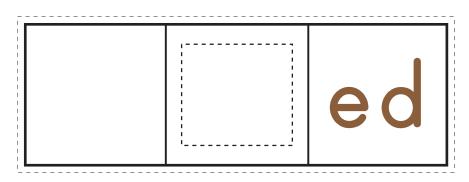
Phonogram Sliders - "ed" words



Cut along the dotted lines to create a consonant card. Cut a window to create a phonogram slider card. Parents can slide the phonogram card over the consonant card and ask the child to blend the sounds to create words.

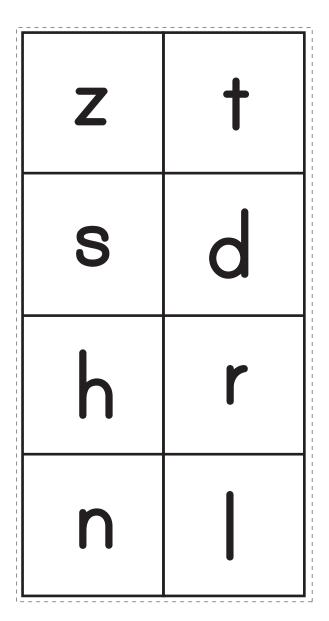
Move the slider card as shown below to create words.



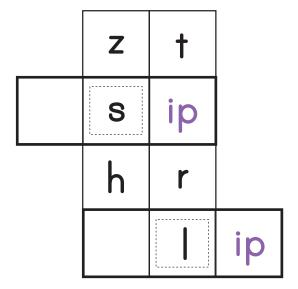


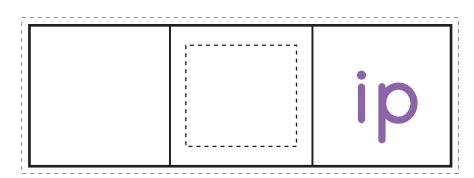
Phonogram card

Phonogram Sliders - "ip" words

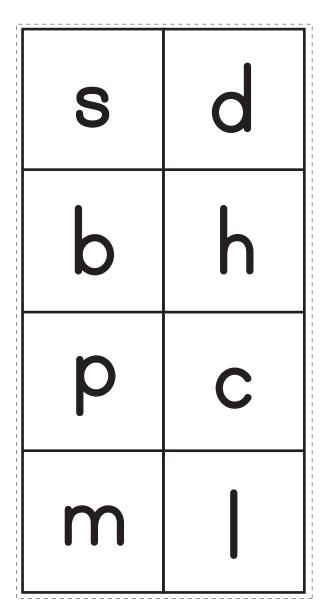


Cut along the dotted lines to create a consonant card. Cut a window to create a phonogram slider card. Parents can slide the phonogram card over the consonant card and ask the child to blend the sounds to create words.

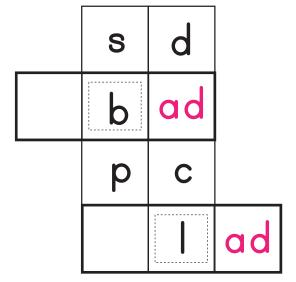


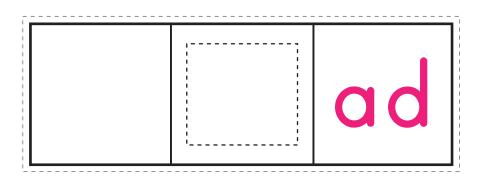


Phonogram Sliders - "ad" words

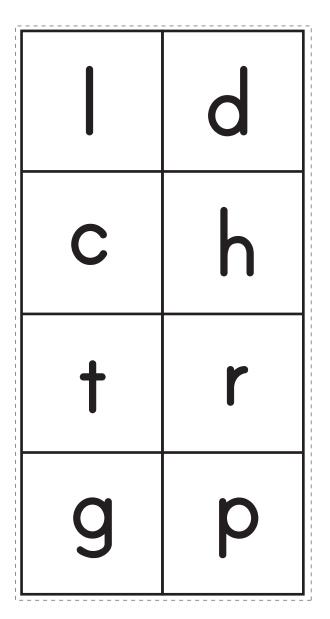


Cut along the dotted lines to create a consonant card. Cut a window to create a phonogram slider card. Parents can slide the phonogram card over the consonant card and ask the child to blend the sounds to create words.

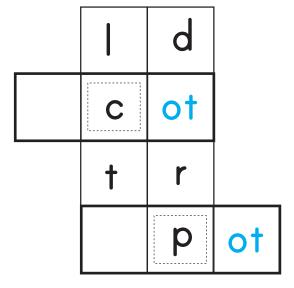


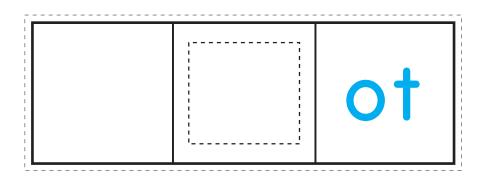


Phonogram Sliders - "ot" words




Cut along the dotted lines to create a consonant card. Cut a window to create a phonogram slider card. Parents can slide the phonogram card over the consonant card and ask the child to blend the sounds to create words.

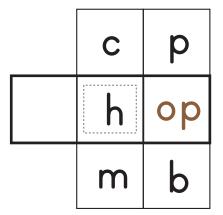


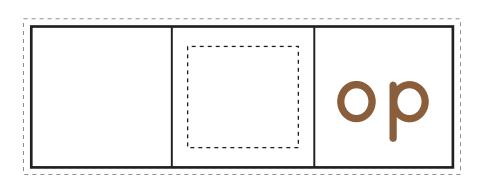


Phonogram Sliders - "op" words



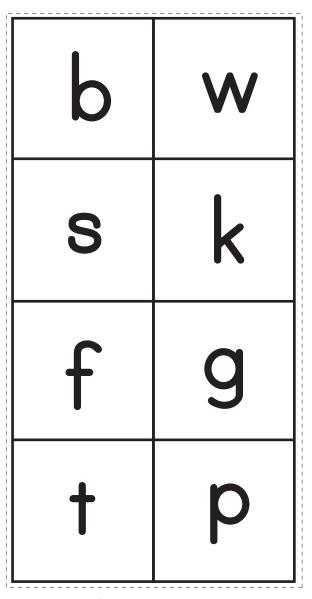
Cut along the dotted lines to create a consonant card. Cut a window to create a phonogram slider card. Parents can slide the phonogram card over the consonant card and ask the child to blend the sounds to create words.





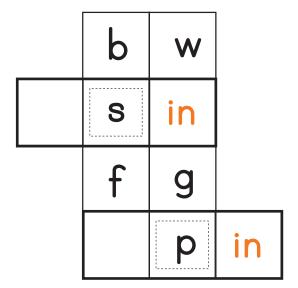
Phonogram card

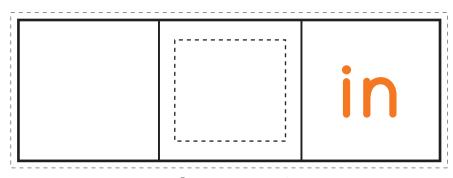
Phonogram Sliders - "in" words



Cut along the dotted lines to create a consonant card. Cut a window to create a phonogram slider card. Parents can slide the phonogram card over the consonant card and ask the child to blend the sounds to create words.


Move the slider card as shown below to create words.





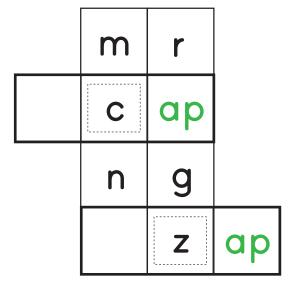
Phonogram card

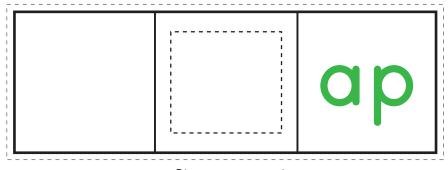
Phonogram Sliders - "ap" words



Cut along the dotted lines to create a consonant card. Cut a window to create a phonogram slider card. Parents can slide the phonogram card over the consonant card and ask the child to blend the sounds to create words.

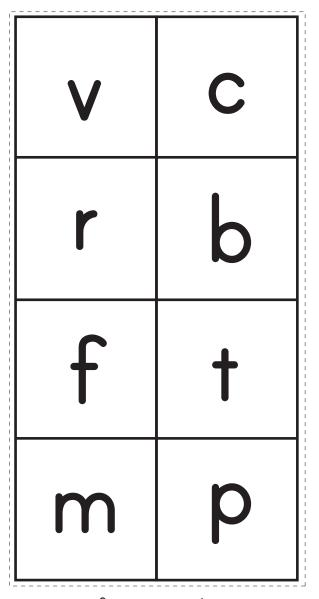
Move the slider card as shown below to create words.





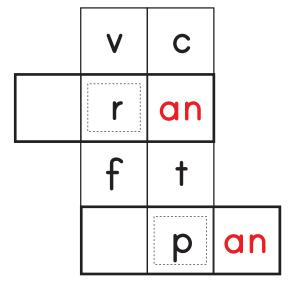
Phonogram card

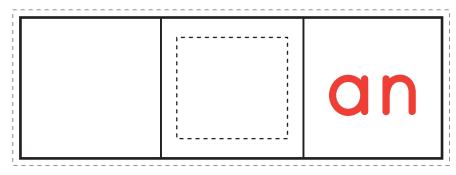
Phonogram Sliders - "an" words



Cut along the dotted lines to create a consonant card. Cut a window to create a phonogram slider card. Parents can slide the phonogram card over the consonant card and ask the child to blend the sounds to create words.

Move the slider card as shown below to create words.





Phonogram card

Games for Early Readers

Help your early reader get ahead by practicing the skills teachers say are most important with our brand new educational games program. Try Brainzy risk free! Learn more here.

© Copyright 2006-2012 Education.com All Rights Reserved.